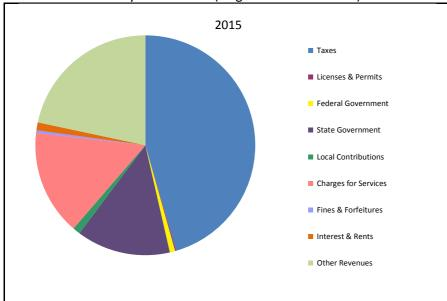
CITIZENS' GUIDE TO LOCAL UNIT FINANCES - Marquette - Marquette

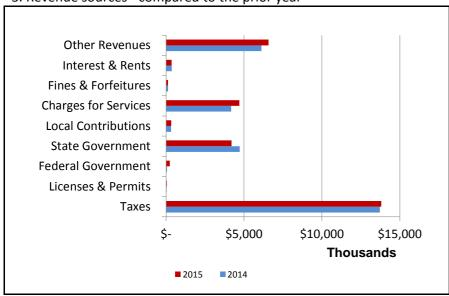
1. Where our money comes from (all governmental funds)



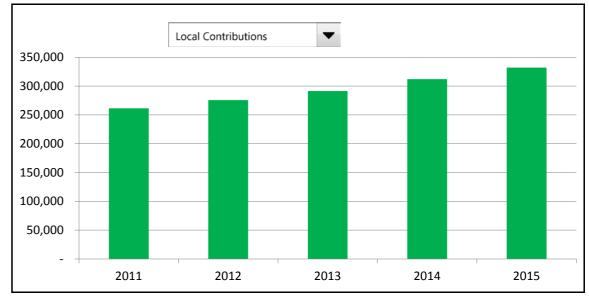
2. Compared to the prior year

	2014	2015	Change
Taxes	\$ 13,721,259	\$ 13,808,189	0.63%
Licenses & Permits	\$ 35,462	\$ 49,129	38.54%
Federal Government	\$ 56,295	\$ 238,605	323.85%
State Government	\$ 4,727,230	\$ 4,196,481	-11.23%
Local Contributions	\$ 311,969	\$ 332,069	6.44%
Charges for Services	\$ 4,180,779	\$ 4,697,509	12.36%
Fines & Forfeitures	\$ 118,732	\$ 118,012	-0.61%
Interest & Rents	\$ 368,776	\$ 353,029	-4.27%
Other Revenues	\$ 6,113,748	\$ 6,575,645	7.56%
Total Revenues	\$ 29,634,250	\$ 30,368,668	2.48%

3. Revenue sources - compared to the prior year



4. Historical trends of individual sources



Commentary:

For more information on our unit's finances, contact Gary Simpson at 906.225.8582.